

Card Room Licensees

Gambling Statistics for Fiscal Year End June 30, 2018

Washington State Gambling Commission



The Gambling Commission was created in 1973. We are the second oldest State gambling regulatory agency in the nation. See RCW 9.46 and WAC 230 for rules governing gambling activity in the State of Washington. See respective Tribal-State Gaming Compacts for the Gambling Commission's role in Class III gaming (casino style gambling) on Tribal lands. Search tools are available on our agency web site at http://www.wsgc.wa.gov.

Our Mission

Protect the public by ensuring that gambling is legal and honest.

Our 2018-2022 Goals

- Increase the Commission's role in helping people who are suffering from gambling disorders.
- Strengthen Legislative relationships.
- Staff continuity and succession planning.
- Strengthen stakeholder relationships.

Our Vision

We will maintain public confidence by,

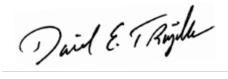
- Conducting a fair and effective gambling regulatory and enforcement program.
- Investigating illegal activities.
- Building positive partnerships and relationships.
- Providing a workplace that allows employees to excel at their jobs.
- Anticipating and responding to the evolving gambling industry.

Our Values

We value integrity, professionalism, respect and diversity.

Please feel free to explore our website and provide feedback regarding our reports. We hope you'll find the following information useful.

Sincerely,



Ranked by Gross Receipts - Commercial and Nonprofit Fiscal Year End June 30, 2018

Rank	Location	NO. Lic	Gross Receipts	Prizes Paid	Net Receipts	Local Tax
1	ROMAN CASINO	67-00057	\$16,866,639	\$1,973,662	\$14,892,977	\$1,854,230
2	RIVERSIDE CASINO	67-00187	\$12,170,960	\$0	\$12,170,960	\$1,217,096
3	THE PALACE	67-00010	\$10,799,298	\$0	\$10,799,298	\$851,969
4	GREAT AMERICAN CASINO	67-00194	\$10,595,321	\$0	\$10,595,321	\$1,059,531
5	FORTUNE CASINO - RENTON	67-00327	\$10,262,951	\$374,900	\$9,888,051	\$1,026,295
6	GREAT AMERICAN CASINO	67-00012	\$10,178,917	\$0	\$10,178,917	\$1,017,891
7	LAST FRONTIER	67-00055	\$9,882,842	\$349,398	\$9,533,444	\$790,532
8	CASINO CARIBBEAN	67-00238	\$8,787,473	\$96,843	\$8,690,630	\$966,623
9	CRAZY MOOSE CASINO	67-00281	\$8,615,674	\$103,424	\$8,512,250	\$861,567
10	GOLDIE'S SHORELINE CASINO	67-00016	\$8,407,019	\$0	\$8,407,019	\$840,702
11	MACAU CASINO	67-00319	\$8,072,418	\$30,000	\$8,042,418	\$807,241
12	FORTUNE POKER	65-07446	\$7,327,530	\$5,055	\$7,322,475	\$2,392,753
13	MACAU CASINO	67-00239	\$7,046,354	\$50,000	\$6,996,354	\$777,068
14	CHIPS CASINO/LAKEWOOD	67-00020	\$6,874,747	\$0	\$6,874,747	\$756,221
15	SILVER DOLLAR CASINO	67-00305	\$6,717,698	\$98,298	\$6,619,400	\$671,770
16	FORTUNE CASINO - TUKWILA	67-00329	\$6,589,329	\$239,760	\$6,349,569	\$658,934
17	PALACE CASINO LAKEWOOD	67-00028	\$5,863,845	\$0	\$5,863,845	\$645,025
18	CASINO CARIBBEAN	67-00093	\$5,721,215	\$96,345	\$5,624,870	\$572,121
19	COYOTE BOB'S CASINO	67-00282	\$5,374,555	\$88,760	\$5,285,795	\$537,455
20	SILVER DOLLAR CASINO	67-00299	\$5,148,396	\$123,192	\$5,025,204	\$514,839
21	IRON HORSE CASINO	67-00192	\$5,025,477	\$604,686	\$4,420,791	\$185,769
22	WIZARDS CASINO	67-00287	\$4,962,453	\$231,780	\$4,730,673	\$396,917
23	GREAT AMERICAN CASINO	67-00184	\$4,849,241	\$0	\$4,849,241	\$533,416
24	BLACK PEARL RESTAURANT	67-00321	\$4,744,293	\$236,900	\$4,507,393	\$284,657
25	CRAZY MOOSE CASINO II	67-00283	\$4,658,338	\$79,853	\$4,578,485	\$465,833
26	CLUB HOLLYWOOD CASINO	67-00303	\$4,498,899	\$53,576	\$4,445,323	\$449,890
27	ROYAL CASINO	67-00301	\$4,355,099	\$117,220	\$4,237,879	\$435,508
28	HAWKS PRAIRIE CASINO	67-00091	\$4,328,610	\$329,379	\$3,999,231	\$324,646
29	SILVER DOLLAR CASINO	67-00302	\$4,290,875	\$93,132	\$4,197,743	\$330,302
30	ALL STAR CASINO	67-00058	\$3,541,697	\$108,480	\$3,433,217	\$70,834
31	LUCKY 21 CASINO	67-00322	\$3,388,264	\$17,000	\$3,371,264	\$101,648
32	RED DRAGON CASINO	67-00315	\$3,365,232	\$337,305	\$3,027,927	\$336,522
33	SLO PITCH PUB & EATERY	67-00038	\$3,239,396	\$0	\$3,239,396	\$323,939
34	BUZZ INN STEAKHOUSE	67-00183	\$3,007,807	\$43,610	\$2,964,197	\$240,624
35	ROXY'S BAR & GRILL	67-00231	\$2,885,400	\$5,900	\$2,879,500	\$313,911
36	NOB HILL CASINO	67-00173	\$2,635,008	\$37,045	\$2,597,963	\$263,500
37	JOKER'S CASINO SPORTS BAR	67-00006	\$2,493,626	\$0	\$2,493,626	\$249,077
38	PAPAS CASINO RESTAURANT	67-00004	\$2,243,273	\$0	\$2,243,273	\$210,385
39	CARIBBEAN CARDROOM	67-00285	\$2,196,363	\$101,230	\$2,095,133	\$241,600
40	LILAC LANES & CASINO	67-00267	\$1,813,451	\$47,850	\$1,765,601	\$36,268
41	GREAT AMERICAN CASINO	67-00334	\$1,802,377	\$0	\$1,802,377	\$46,147
42	CLEARWATER SALOON	67-00328	\$1,626,259	\$1,877	\$1,624,382	\$99,536
43	ACES CASINO	67-00325	\$1,480,756	\$14,218	\$1,466,538	\$29,999
44	THE GETAWAY CASINO	67-00332	\$1,460,206	\$737,696	\$722,510	\$54,445
45	EMERALD DOWNS	67-00335	\$1,206,908	\$190,800	\$1,016,108	\$45,297
46	THE HIDEAWAY	65-07236	\$1,044,770	\$13,500	\$1,031,270	\$82,386
47	LANCER LANES	67-00276	\$883,988	\$22,947	\$861,041	\$34,519
48	ZEPPOZ	67-00209	\$808,934	\$20,366	\$788,568	\$55,971
49	WILD GOOSE CASINO	67-00212	\$724,558	\$0	\$724,558	\$57,966
50	UBET CASINO	67-00039	\$659,086	\$12,485	\$646,601	\$6,468
51	RC'S AT VALLEY LANES	67-00336	\$526,561	\$0	\$526,561	\$26,326
52	RC'S	67-00232	\$196,169	\$0	\$196,169	\$11,152
53	FOE 03936	60-00412	\$21,825	\$0	\$21,825	\$872

Rank	Location	NO. Lic	Gross Receipts	Prizes Paid	Net Receipts	Local Tax
54	MARIO'S PIZZA	65-01528	\$21,806	\$0	\$21,806	\$0
55	FOE 02116	60-00293	\$9,754	\$9,754	\$0	\$0
56	LOOM 02362	60-00478	\$9,582	\$0	\$9,582	\$736
57	OSJ RESTAURANT	65-07300	\$7,503	\$0	\$7,503	\$826
58	FVHS BOOSTER CLUB	60-00537	\$3,128	\$500	\$2,628	\$0
59	KEIRO NORTHWEST	60-00541	\$1,296	\$400	\$896	\$0
60	SNOHOMISH SENIORS	60-00359	\$853	\$0	\$853	\$0
61	MID-CITY CONCERNS	60-00506	\$58	\$118,175	-\$118,117	\$0

Card Room Notes

(1) Gambling gross receipts:

- a. House-banked operators gambling gross receipts: net win & fees collected.
- b. Nonhouse-banked/social operators gambling gross receipts: fees collected.

Net win: total money taken in by the house-banked tables, less the amount paid out in winning hands.

<u>Fees collected</u>: total amount of fees collected for allowing persons to play cards. Fees includes several methods of collections, grouped into three types:

a. Time: charging for time at the tables, in half-hour, hour or other increments.

Rake: charging a percentage of the total amount wagered by players during one hand.

By hand: charging a fixed amount to play in each hand.

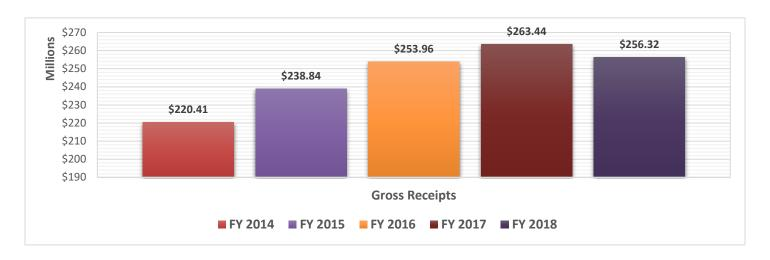
- b. Administrative: fees are the portion of player-supported jackpots that the operator charges for administering the player-supported jackpot.
- c. Tournament: includes fees collected from players to enter a card tournament, less buy-ins and food/drink given to players, or other.
- (2) **Prizes Paid:** the combined total of cash prizes paid out and the cost to the licensee of all merchandise awarded as prizes.

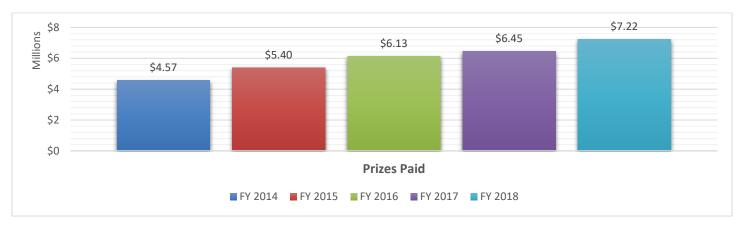
<u>Tournament</u>: actual cost to the licensee of cash and/or merchandise provided to entrants to promote a card tournament.

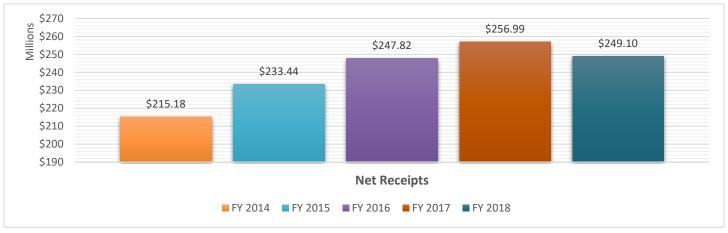
Other: includes operator-supported jackpot seed money for nonhouse-banked rooms.

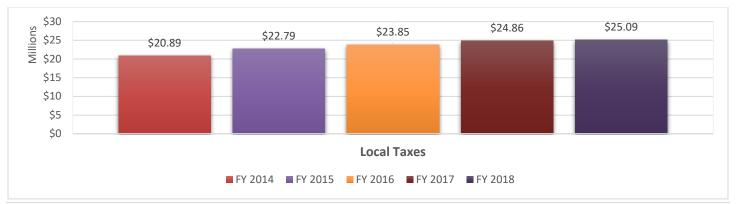
(3) Revenues and expenses are for gambling purposes only, and do not reflect all operating costs of non-gambling portions of the business or organization.

Five-Year Trends: FY End June 30, 2018











Washington State Gambling Commission

Licensing Unit

Mailing Address

P.O. Box 42400, Olympia, WA 98504-2400

Headquarters

4565 7th Avenue S.E. Lacey, WA 98503

Website: http://www.wsgc.wa.gov

Twitter: https://twitter.com/WAGambling

YouTube: https://www.youtube.com/user/WSGC1973

The data compiled is from submitted activity reports by licensed organizations. Please advise our office if you have any questions or need further assistance about this report. Contact Robin Wilson by email at robin.wilson@wsgc.wa.gov or (800) 345-2529, ext. 3470 or (360) 486-3470.

Thank you.